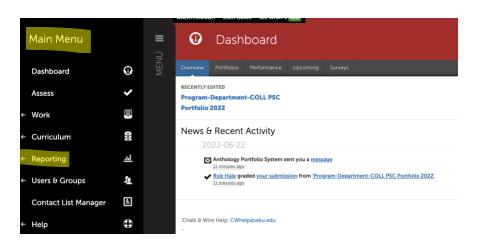
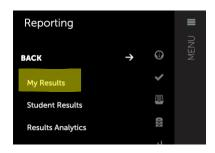
Step 4. Receiving the Dean's Office Review of Your PSC Draft

- 1. After receiving the self-study, the Dean's Office will provide a response to the plan in Anthology-Portfolio. The Dean/designee will include any reservations and/or suggestions for the program to consider and pay particular attention to financial implications. The Dean may choose to involve a college committee in the process and/or consult with the Provost as appropriate.
- 2. You may access responses by going to the Main Menu and clicking on "Reporting" and selecting



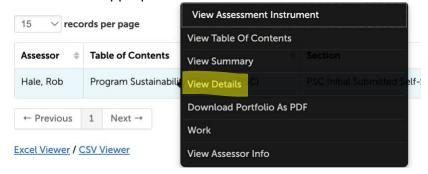
3. Then click on My Results



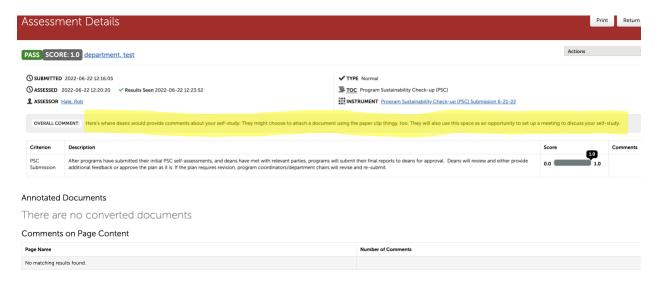
And you will a list of any assessments completed for your department/program.



4. Click on the appropriate row and select "View Details" to see the response.



You will get a screen that looks like this:



- 5. You will be able to read your dean's overall response here, and you will also be invited to a meeting to discuss the particulars of your plan. This is a very important part of the process. Make sure to ask questions, take notes, and consider options. Some great ideas should come out of this conversation. It's okay to push back, but make sure you understand the
- 6. After the meeting, you will revise your plan based on the conversation. After you complete your revision, you will submit the final plan for approval.